

# SERIES 1770 & 1780 BUBBLE TYPE FIRE EXTINGUISHER CABINETS

## For Use with Portable Fire Extinguishers

BUBBLE TYPE FIRE EXTINGUISHER CABINET fabricated of Galvannealed steel 22ga. box, 20ga. tubular steel door with 20ga. frame and a continuous steel hinge. Left hand hinge standard. All components are powder-coated with an electrostatically-applied thermally-fused, recoatable white polyester finished. Clear, vacuum-formed, polycarbonate bubble. Wall mounting and size of cabinet as selected by model number.



MODEL 1770-BA (Shown)

# MODEL SELECTION

- 1770 Recessed
- 🔲 1771 Trimless
- 1772 Semi-Recessed
- 1775 Surface
- 1780 Recessed
- 1781 Trimless
- 🗋 1785 Surface

## **DOOR STYLES (Select One)**

- -BA Full Bubble with Glass
- -BB Break Bubble with Glass

### OPTIONAL BUBBLE COLOR:

- -B Bronze
- -S Smoke Grey

## **PRODUCT OPTIONS**

#### DOOR AND FRAME MATERIAL:

🗋 -AL	ALUMINUM: Clear Anodized Finish									
	Optional Duranodic Finish									
	🗋 Light 🔄 Medium 🔲 Dark									
🗋 -SS	STAINLESS STEEL: 304 w/ #4 Finish									
	Optional Finish									
	□ 304 w/ #6 Dull Stain □ 304 w/ #8 Mirror									
🛄 -PB 🛄 -BZ	BRASS: Polished Finish BRONZE: Call for Options									

### OPTIONAL FINISHES TO DOOR AND FRAME ABOVE:

-RED: Powder Coat

-CUSTOM COLORS (Call for Options)

#### CABINET MODIFICATIONS:

-RIGHT Right Hand Hinge

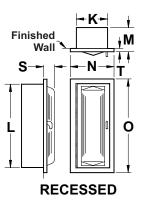


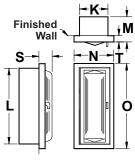


# SERIES 1770 & 1780 BUBBLE TYPE FIRE EXTINGUISHER CABINETS

## MODEL DIMENSIONS

Model No.	Wall Mounting	Inside Box Dimensions			Overall Frame		Wall Opening Required			P R O	Trim	For Use With These Extinguishers	ADA
		к	L	Μ	N	ο	W I D T H	H E I G H T	D E P T H	J E T I O N S	т	Model No.	F
1770	Reccessed	9	24	4	11-3/4	26-3/4	10	25	3 3/4	2 1/2	1/2	3002, 3005, 3006, 3010, 3302, 3305, 3306, 3310, 3405	Yes
1771	Trimless	9	24	4 1/2	12-3/4	27-3/4	10	25	4 3/4	2-1/2	-		Yes
1772	Semi-Reccessed	9	24	4	11-3/4	26-3/4	10	25	2-1/2	4-1/2	2		Yes
1775	Surface	11-1/2	26-1/2	4	-	-	-	-	-	6-1/2	-		No
1780	Reccessed	12	27	4-3/4	14-1/2	29-1/2	13	28	4-3/4	3	1/2	3020, 3202*, 3320 *For 3202 add 1" to "M" Dimension	Yes
1781	Trimless	12	27	5-1/4	15-1/2	30-1/2	13	28	5-7/8	3	-		Yes
1785	Surface	14-1/2	29-1/2	4-3/4	-	-	-	-	-	7-3/4	-		No
		ALL DIM	ENSION	IS ARE	IN INCH	ES UNL	ESS	OTH	ERWI	SE NO	TED		



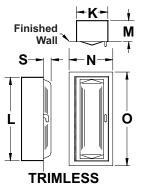


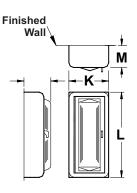
SEMI-RECESSED



1770&1780 SERIES







SURFACE

## POTTER ROEMER



Also in: New York (800) 526-4592 CA Chicago (800) 547-3473 Atlanta (800) 762-0542 Miami (833) 744-3473 Dallas (866) 644-3473 Www.potterroemer.com

A WARNING: Cancer and Reproductive Harm - www.P65Warnings.ca.gov